



Your flexible CAM system for beamshaped tools



job shops R&D companies complex CAD data heterogeneous CNC controls

ONE programming system for your shop floor

Preparation of CAD data

- CAD interfaces with preview for **DXF**, **DWG IGES**, **EPS**, **Gerber**, **HPGL**, **Tops-GEO**, **NC**
- Conversion of **splines and ellipses** to **tangential arcs** with preview
- Recognition of arcs and reduction of elements for CAD data with polylines
- Automatic contour recognition (complex drawings in just a few seconds !)
- NC optimized analysis and repair of faulty CAD data (small elements, repair of gaps, etc.)
- Automatic recognition of similar contours as macros (e.g. variants of longholes)
- Report generator provides important workpiece data for calculation
- TrueType editor for laser optimized text curves

NC technology

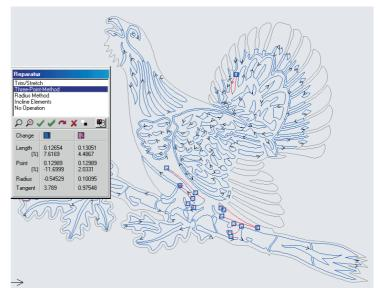
New technology concept to **reduce effort** of **NC programming** and **change of machines**:

- Easy to handle technology of all needed process parameters by 'Action-Codes'
- Automatic / interactive positioning of lead-ins and lead-outs
- Automatic generation of outer loops and acceleration ramps at sharp angles

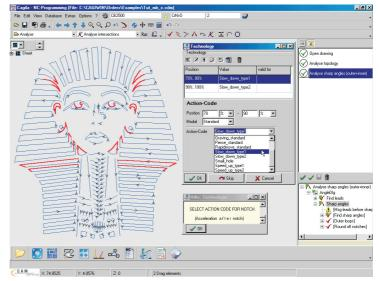
Support of all CNC controls

by new generalized NC processor:

- Any kind of NC format (e.g. ISO 66025, ESSI, Gerber, HPGL)
- **Real NC simulation** provides verification and calculation of old and new NC programs
- Preparation of NC code for tube axis by calculation of rotation angle and linear moves
- NC subfiles and macro technology



Data repair with CAGILA - Fast and extensive preparation of complex CAD data from technology and design



Easy handling of technology with 'Action-Codes'. Sets of process parameters are stored in a database defined for various manufacturing situations A storable history list documents all user actions





PRODUCTION

E.g. in mechanical engineering, automotive industry, electronic, medicine technology for:

- Laserbeam cutting
- Waterjet cutting
- Plasma and oxyfuel cutting
- Cut plotting
- Contour milling
- Marking, graving



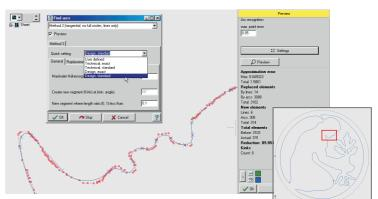
ADVANTAGES

- **Fast algorithms** need only a few seconds for data preparation of complex files
- Extensive and new methods for CAD data repair which focus on NC optimized contour paths
- Reduction of material costs by optimized fully automatic nesting software
- CAGILA ist **compatible** with all common CAD systems and CNC controls
- Flexible adaption to solve your NC problems, but at the same time easy to use ('NC code by mouse click')
- **ONE system** for heterogeneous machinery
- CAGILA functions are the result of intensive team work with jobshops and R&D companies

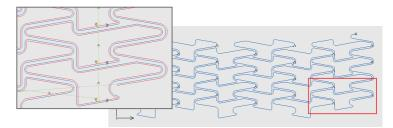
Basic setting Advanced setting Simulation setting

eter ANDRAD-Stent aneler en length o. dr pat between clamp gas 1-Diogram -1=Argon sakoring feed uiting feed uiting feed when radius <	1.8 22 2 3 2.5 1	mm mm mm/sec mm/sec mm/sec	
ent length a. of parts between clamp gas 1=Oxygen -1=Argon bsitioning feed atting feed atting feed for small radii	22 2 3 25 1	mm mm/sec mm/sec	
o. of parts between clamp gas 1=Oxygen -1=Argon sitioning feed utting feed utting feed for small radii	2 -1 3 25 1	mm/sec	
T=Oxygen -1=Argon ositioning feed utting feed utting feed for small radii	3 2.5 1	mm/sec	
utting feed for small radii	1		
-		mm/sec	
	0.06	mm	
when arc angle > hange default action code	0 		
erce delay nutter time	0.07	sec sec	
elay for chuck	0.5	sec	[Global.UserDataPath]Machines\
Production 0=Dry run	1	%	Tenopar esciplatar atrimaciunes (
	roe delay utter time lay for chuck Production 0=Dry run	rce delay 0.07 utter time 0.01 kay for chuck 0.5 Production I.0=Dry run 1	rce delay 007 sec utter time 001 sec lay for chuck 05 sec Production (0=Dry run 1


Customizable NC processor offers a wide range of functionality for best adaption to the NC machine (e.g. Sinumerik, PMAC, Anorad, Aerotech, Fanuc, Mazak). Custom specific parameter windows can be generated with the strategy editor.



Arc recognition in line based curves (e.g. scanned 50Pf logo) results in fewer elements (up to -99%) and highly improved NC path quality.



Offset can be done by G41/42 or geometrical calculation. Offset can be set seperately for inner / outer as well as closed / open contours are selectable (e.g. medical stent with open segments)



Any kind of NC format can be generated by the NC processor New or existing G-Code can be analyzed and calculated by NC simulation

For more information please contact

CAM-Service GmbH Fürstenaustr. 12 D-32052 Herford Germany

Tel: +49 (0)5221 9943-93 Fax: +49 (0)5221 9943-92 E-mail: info@cam-service.com Internet: www.cam-service.com Your contact partner: Dr.-Ing. Alexander Köhler

